Origin and Evolution of Carbonaceous Presolar Grains in Stellar Environments

Thomas J. Bernatowicz

Washington University

Thomas K. Croat

Washington University

Tyrone L. Daulton

Naval Research Laboratory

Laboratory microanalyses of presolar grains provide direct information on the physical and chemical properties of solid condensates that form in the mass outflows from stars. This information can be used, in conjunction with kinetic models and equilibrium thermodynamics, to draw inferences about condensation sequences, formation intervals, pressures, and temperatures in circumstellar envelopes and in supernova ejecta. We review the results of detailed microanalytical studies of the presolar graphite, presolar silicon carbide, and nanodiamonds found in primitive meteorites. We illustrate how these investigations, together with astronomical observation and theoretical models, provide detailed information on grain formation and growth that could not be obtained by astronomical observation alone.

1. INTRODUCTION

In recent years the laboratory study of presolar grains has emerged as a rich source of astronomical information about stardust, as well as about the physical and chemical conditions of dust formation in circumstellar mass outflows and in supernova (SN) ejecta. Presolar grains isolated from primitive meteorites are studied by a variety of microanalytical techniques, leading to a detailed knowledge of their isotopic and chemical compositions, as well as their physical properties. The isotopic compositions of individual grains, obtained by ion microprobe analyses and interpreted with the aid of nucleosynthesis models and astrophysical data, help to identify the specific types of stellar sources in whose mass outflows the grains condensed. They also yield insights into stellar nucleosynthesis at an unprecedented level of detail (see Bernatowicz and Walker, 1997; Bernatowicz and Zinner, 1997; Zinner, 1998; Nittler, 2003; Clayton and Nittler, 2004; Meyer and Zinner, 2006). Mineralogical, microchemical, and microstructural studies by scanning electron microscopy (SEM) and by transmission electron microscopy (TEM) of presolar grains provide unambiguous information about the kinds of astrophysical solids that actually form. With the help of kinetic and thermochemical models, SEM and TEM observations may also be used to infer the conditions of grain condensation in circumstellar dust shells. In addition, because the grains must have traversed the interstellar medium (ISM) prior to their incorporation into the solar nebula, they serve as monitors of physical and chemical processing of grains in the ISM (*Bernatowicz et al.*, 2003).

In this review we focus on carbonaceous presolar grains. Even though presolar silicates (*Messenger et al.*, 2003; *Nguyen and Zinner*, 2004; *Mostefaoui and Hoppe*, 2004; *Nagashima et al.*, 2004) and oxide grains such as spinel, corundum, and hibonite (see *Meyer and Zinner*, 2006, and references therein) are important and abundant presolar minerals, few detailed laboratory data have been obtained thus far on their mineralogy and structure. An exception is the correlated TEM-ion microprobe study of presolar corundum grains by *Stroud et al.* (2004).

The situation is different for presolar silicon carbide (SiC) and graphite. Detailed structural and chemical microanalytical studies have been performed on circumstellar SiC (*Daulton et al.*, 2002, 2003) and graphite (*Bernatowicz et al.*, 1996; *Croat et al.*, 2005b) from asymptotic giant branch (AGB) stars, and on graphite formed in SN outflows (*Croat et al.*, 2003). In the present work we illustrate how microanalytical data on presolar SiC and graphite grains, interpreted with the aid of kinetic and equilibrium thermodynamics models, can be combined with astronomical observations to yield new insights into the grain formation conditions in circumstellar envelopes and SN ejecta. We also discuss the results of microanalytical studies of nanodiamonds from

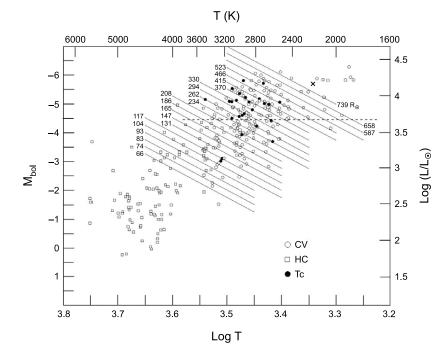


Fig. 1. Bolometric magnitude (M_{bol}) vs. effective temperature (T) for ~300 carbon stars (HR diagram), adapted from *Bergeat et al.* (2002a). CV = variable carbon giants, HC = hot carbon stars, Tc = variable carbon giants with detectable Tc. Loci of constant stellar radius (in terms of the solar radius R_{\odot}) are indicated. The dashed horizontal line at 4700 L_{\odot} corresponds to carbon stars with M = 1.1 M_{\odot}, the minimum mass needed for a star to have evolved sufficiently rapidly to have contributed grains to the solar nebula. The closest and best studied variable carbon star IRC +10216 is shown as the x-symbol.

meteorites and interplanetary dust particles (IDPs), some components of which probably originate in supernovae.

2. ASYMPTOTIC GIANT BRANCH CARBON STARS: ASTRONOMICAL CONTEXT OF PRESOLAR GRAPHITE AND SILICON CARBIDE

Isotopic studies of presolar SiC grains from meteorites indicate that the vast majority of them originate in the mass outflows of low- to intermediate-mass carbon AGB stars, as discussed by Meyer and Zinner (2006). A small fraction (~1%) of SiC grains originate in SN ejecta, but lacking TEM data on such grains, we will set them aside in the present review. For presolar graphite the distribution of grains among astronomical sources is less clear. Low-density graphite spherules from the KE3 separate of the Murchison meteorite [1.65–1.72 g/cm³ (Amari et al., 1994)] tend to be large (mean diameter $\sim 6 \,\mu$ m) and generally show evidence of a SN origin. High-density graphite spherules from the KFC1 separate [2.15-2.20 g/cm³ (Amari et al., 1994)] are more numerous but are typically smaller [mean diameter ~2 µm (cf. Bernatowicz et al., 1996)], and seem to originate predominately in carbon AGB stars (Croat et al., 2005a,b). The specification of carbon AGB stars comes from the simple thermochemical consideration that in order for these carbonaceous grains to form it is required that C/O > 1 in the gas phase, because at lower values all C is tied up in the very stable CO molecule. It is only when the C number density exceeds that of O that sufficient C is available to form graphite and carbides (Lodders and Fegley, 1995; Sharp and Wasserburg, 1995). Silicon carbide is indeed observed astronomically around carbon stars (e.g., Speck et al., 1999), supporting the identification of carbon stars as a source of presolar SiC.

In the present work we do not give a treatment of stellar evolution and nucleosynthesis, so the reader may wish to consult the review by *Lattanzio and Boothroyd* (1997) on the evolution of stars from the main sequence to the masslosing AGB phase. We also do not treat the rather complex nomenclature of carbon stars. Instead, we refer the reader to the discussion of their classification and properties presented by *Lodders and Fegley* (1997).

The physical characteristics of present-day carbon stars are represented in Fig. 1, a small portion of the Hertzsprung-Russell (HR) diagram that we have adapted from Fig. 9 of Bergeat et al. (2002a), depicting a large number (~300) of carbon stars studied by HIPPARCHOS (ESA, 1997). Loci of constant stellar radius (in multiples of the solar radius R_o) are indicated as diagonal lines. For reference, the Sun resides on the main sequence (off the diagram at lower left), at an effective temperature of 5770 K and bolometric magnitude $M_{bol} = 4.75 (\log L/L_{\odot} = 0)$. The carbon stars in Fig. 1 are broadly classified as HC ("hot carbon") stars, CV ("carbon variable") stars, and Tc ("technetium") stars. The HC group consists largely of stars that have nonvariable light, but also includes some irregular and small-amplitude variables, carbon cepheids, and RCrB variables. The R stars are mostly included in this group. Carbon variable stars are cool, long-period variable stars (Miras) whose luminosities, effective temperatures, and radii vary periodically with time. They include the N stars and the late-stage R stars that can be explained by the third dredge-up, and are close to the tip of the thermally pulsing AGB region of the HR diagram. The Tc stars are CV giants that have detectable technetium in their atmospheres, indicating a recent dredge-up of s-process material. The general trends for CV stars are that with increasing stellar luminosity and decreasing effective temperature, the stellar masses, C/O ratios, and atmospheric opacities increase.

Not all the types of carbon stars shown in Fig. 1 are possible contributors of dust to the solar nebula, as discussed by Bernatowicz et al. (2005). In this regard, the most fundamental distinction that can be made is on the basis of stellar mass, because it is only stars that have sufficient mass that would have evolved rapidly enough on the main sequence to have contributed dust to the solar nebula. The lifetime t* of a star on the main sequence varies in proportion to its mass M*, and varies inversely as the power radiated by the star (its luminosity L_{*}). The luminosity is in turn proportional to M_*^K , where K = 3.5 classically. Data from HIPPARCOS, however, suggest that the exponent is better determined as K = 3.7 for $M_* \approx 0.5-5 M_{\odot}$ (Lampens et al., 1997; Martin et al., 1998). The stellar main-sequence lifetime t* is then given in terms of the solar main sequence lifetime t_o as

$$t_* = t_0 (M_*/M_0)^{-2.7}$$
(1)

with $t_{\odot} \approx 10-11$ G.y. (*Iben*, 1967; *Sackmann et al.*, 1993). Since significant mass loss occurs only at the end of their lifetimes, presolar stars must have evolved beyond the main sequence to have contributed dust to the solar nebula. The maximum lifetime t_* of stars (and therefore their minimum mass) that contributed matter to the solar system is then constrained to be approximately the difference between the age of the galaxy t_{galaxy} and the age t_{ss} of the solar system, that is, $t_* \leq t_{galaxy}$ - t_{ss} . The latter quantity is well determined as $t_{ss} = 4.6$ G.y., while the former quantity may be estimated from the recent WMAP age of the universe $[13.7 \pm 0.2$ G.y. (*Bennett et al.*, 2003)]. Using these numbers we would find $t_* \leq 9.1$ G.y. (and from equation (1), $M_* \geq 1.04$ M_{\odot}).

This t_{*} is, however, really an extreme upper limit on the lifetime of stars that could have contributed dust to the solar mixture for two reasons. First, t_{galaxy} is estimated to be less than the age of the universe by ~1 G.y., based on recent constraints on the age of globular clusters (Krauss and *Chaboyer*, 2003). Second, the limit on t_{*} implicitly includes the residence lifetime in the ISM of the matter expelled from stars prior to its incorporation in the solar nebula. There are currently no reliable data on the ISM residence lifetimes of presolar grains, but an estimate may be made using theoretical lifetimes of ≤0.5 G.y. against grain destruction in the ISM (see Jones et al., 1997). With these considerations, we estimate $t_* \leq 7.5-8$ G.y. As equation (1) shows, M_* is relatively insensitive to the uncertainty in the stellar lifetime, varying approximately as the inverse cube root of t_{*}. For t_* in the estimated range, we find $M_* \gtrsim 1.1 M_{\odot}$. We therefore take this as the minimum mass for stars of any kind that could have contributed grains to the solar nebula.

It is important to note here that the mass range in which *carbon* stars are capable of forming is more restricted on theoretical grounds, both at low and high mass limits.

Gallino et al. (1997) argue that below ~1.3 M_{\odot} , mass loss may cause such stars to undergo too few of the third dredgeup events necessary to evolve into carbon stars, prior to their evolving into white dwarfs. On the other hand, stars with masses much greater than ~4–5 M_{\odot} may be subject to hotbottom burning, which also drastically limits C and s-process element enrichment. These limits are subject to uncertainties that are difficult to evaluate, but are broadly consistent with observation.

The mass-luminosity relation for AGB carbon stars derived by *Bergeat et al.* (2002b), for which the stellar luminosity varies approximately as the square root of the stellar mass, implies a minimum luminosity $L_* \ge 4700 L_{\odot} (M_{bol} = -4.46)$ for carbon stars of $M_* \ge 1.1 M_{\odot}$ that could have contributed SiC and graphite grains to the solar nebula (*Bernatowicz et al.*, 2005). This luminosity threshold is shown as a dashed horizontal line in Fig. 1. It can be seen that this threshold excludes all but two of the HC stars, effectively eliminating stars of this group as potential contributors of presolar grains. Consequently, it is the long-period variable carbon (CV) stars of mass $M_* \ge 1.1 M_{\odot}$ that are implicated as the probable sources of meteoritic presolar graphite and SiC grains that carry enhancements of s-process elements.

The lower limit on the luminosity of carbon stars that were capable of contributing grains to the solar nebula constrains their range of effective temperatures from T ~ 1900–3400 K, their luminosities from L ~ 4700–19,500 L_{\odot} , and their radii from R ~ 200–1300 R $_{\odot}$ (Fig. 1). A comparatively small number of stars, namely very cool, highly luminous ones (including the nearest and well-studied carbon star IRC +10216), populate one extreme edge of this range. All the stars above the luminosity threshold of $4700 L_{\odot}$ (for $M_* \ge 1.1 M_{\odot}$) are giants, as can be appreciated from noting that even the smallest have radii of about 1 AU (215 R_{\odot}). The most densely populated portions of this region of the HR diagram correspond to stars with temperatures from T =2240–3350 K and luminosities from $L = 4700-15,500 L_{\odot}$. This luminosity range translates into masses from M = 1.1- $8 M_{\odot}$, using the mass-luminosity relation for CV stars. The CV stars in this range of temperature and luminosity have mean fundamental pulsation periods of about 1 ± 0.4 yr (Bergeat et al., 2002b).

To relate the origin of presolar SiC and graphite more securely to carbon AGB stars, it is also necessary to consider the isotopic compositions of the grains. Nucleosynthesis models suggest that low-mass (~1–3 M_☉) AGB carbon stars are responsible for the majority (>95%) of presolar SiC grains (see *Daulton et al.*, 2003, and references therein). The ¹²C/¹³C distribution for presolar SiC lies mainly within ¹²C/¹³C = 30–100, with a maximum in the distribution at 50–60 (*Hoppe and Ott*, 1997) (cf. solar ¹²C/¹³C = 89), similar to the distribution for N-type carbon star atmospheres (*Lambert et al.*, 1986). The similarity of these isotopic distributions is compelling evidence for the AGB origin of most presolar SiC. A small fraction of SiC (~5%) grains have ¹²C/¹³C ratios < 10 and possibly originate from J-type carbon stars. An even smaller fraction (~1%) originates in SN outflows, based mainly on observed excesses of ²⁸Si [which can only be produced in the deep interiors of massive stars (see *Zinner*, 1998; *Nittler*, 2003; *Meyer and Zinner*, 2006)]. The majority of these SiCs of SN origin have ¹²C/ ¹³C > 100, up to ratios of several thousand.

The ¹²C/¹³C ratios of presolar graphites from AGB stars span a much larger range than those of SiCs from AGB stars. In the Murchison meteorite KFC1 high-density graphite separate [mean diameter ~2 µm; 2.15–2.20 g/cm3 (Amari et al., 1994)] about 10% of the graphites have ${}^{12}C/{}^{13}C <$ 20, but about two-thirds of them have isotopically light C $[100 \le {}^{12}C/{}^{13}C \le 5000 \text{ (cf. } Bernatowicz et al., 1996)].$ Noble-gas-isotopic compositions of these graphites suggest an AGB origin (Amari et al., 1995b). However, there is a prominent gap in the distribution of ¹²C/¹³C ratios for graphite that corresponds roughly to the peak in the distribution of AGB SiC. This suggests that graphite may be produced at a different stage in the evolution of low-mass carbon stars, or else by carbon stars of different mass and/or metallicity than those that produce SiC. Two lines of evidence suggest the latter possibility. First, AGB graphites often contain internal crystals of carbides enriched in s-process transition metal elements [e.g., Zr, Mo, and Ru (Bernatowicz et al., 1996; Croat et al., 2004; 2005a,b)]. This is a clear indication of formation around late-stage AGB stars, where third dredge-up events transport ¹²C from 3α He-burning as well as s-process elements to the stellar surface. Nucleosynthesis models (Amari et al., 2001) suggest that low-metallicity AGB stars can produce the observed light C as well as the s-process enrichments in Zr, Mo, and Ru needed to condense carbides of these elements. Second, NanoSIMS determinations of Ti-isotopic compositions in TiC within KFC1 graphites (Amari et al., 2004) often show excesses in ⁴⁶Ti and ⁴⁹Ti relative to ⁴⁸Ti (with ⁴⁹Ti/⁴⁸Ti as high as 5× the solar ratio), consistent with neutron capture in the He intershell during the third dredge-up in thermally pulsing AGB stars. The light-C-isotopic compositions of most KFC1 graphites, as well as their Ti-isotopic compositions, are consistent with an origin around intermediate-mass carbon stars with $M \ge 3 M_{\odot}$.

3. SILICON CARBIDE FROM CARBON STARS

Silicon carbide was first observed in the dusty envelopes of carbon stars from a relatively broad 11.3-µm infrared (IR) feature attributed to emission between the transverse and longitudinal optical phonon frequencies (*Treffers and Cohen*, 1974; *Forrest et al.*, 1975). On the basis of laboratory studies of SiC synthesis, it is expected that the physical characteristics of SiC formed around carbon stars, such as grain size and microstructure, will depend on physical conditions in the circumstellar outflows, and thus could provide information on these conditions. Astronomical data are of limited use in this regard. For example, SiC is known to form on the order of a hundred different polytypes in the laboratory (the unique cubic 3C polytype, also called β -SiC, and hexagonal and rhombohedral polytypes, collectively termed α -SiC; Fig. 2). However, astronomical data have only been shown capable of distinguishing between the 3C and 6H polytypes, and whether this distinction can even be made on the basis of astronomical IR-spectra has been the subject of controversy (see *Speck et al.*, 1997, 1999). On the other hand, if the presolar SiC extracted from meteorites can be taken to represent a fair sample of the types of SiC produced by various stellar sources (with \geq 95% from carbon stars), then laboratory studies of these grains provide direct information about the microstructure of the grains formed in these astronomical environments, and can help to infer the physical conditions of their formation.

With this idea in mind, *Daulton et al.* (2002, 2003) determined the polytype distribution of astronomical SiC by

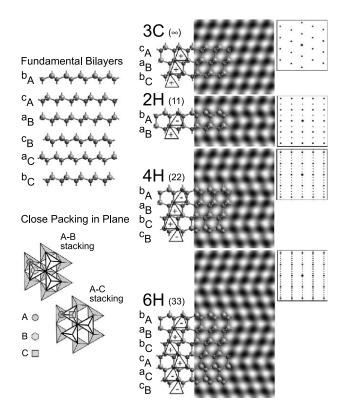


Fig. 2. Silicon carbide polytype structures. Polytypes of SiC are formed by those periodic stacking sequences of bilayers that produce tetrahedral sheets. Atomic models of the six unique (fundamental) bilayers (bA, cA, aB, cB, aC, and bC) of SiC (top left) based on three principle close-packed planes (A, B, and C) (lower left) are shown. Smaller atoms represent C and larger atoms represent Si. The two basic stacking arrangements, A-B and A-C, that form planes of vertex-sharing parallel and antiparallel tetrahedra, respectively, are shown (lower left). Atomic models of the four simplest (3C, 2H, 4H, and 6H) polytypes are shown superimposed on calculated high-resolution TEM lattice images produced using defocus conditions that reproduce the symmetry of the projected lattice (center column). Schematic illustrations of electron diffraction patterns (including forbidden reflections in some cases) are also shown (right column). From *Daulton et al.* (2003).

analytical and high-resolution transmission electron microscopy (HR-TEM) of many hundreds of presolar SiC grains from the Murchison CM2 carbonaceous meteorite. They demonstrated that, aside from a small (1% by number) population of one-dimensionally disordered SiC grains, only two polytypes are present — the cubic 3C (β -SiC) polytype (~79%) and the hexagonal 2H (α -SiC) polytype (~3%) — as well as intergrowths (Fig. 3) of these two polytypes (17%). It is interesting to note that, prior to the *Daulton et al.* (2002) study of SiC from Murchison, 2H SiC had never been observed to occur in nature.

Broadly speaking, studies of SiC synthesis show that the 2H polytype has the lowest formation temperature. As temperature is increased, the next SiC polytype to form is 3C. If temperature is increased further, 2H SiC formation ceases. Cubic 3C SiC has a wide range of growth temperatures and the general trend is that higher-order SiC polytypes begin to grow along with 3C SiC, until temperatures exceed the 3C formation range. Thus, 2H and 3C can be considered the

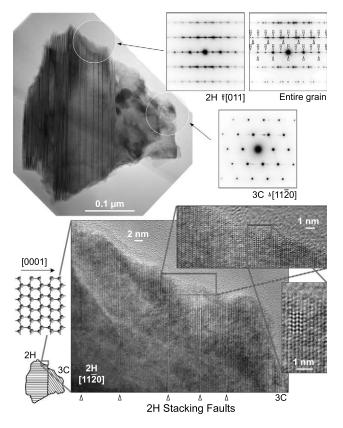


Fig. 3. Transmission electron microscopy study of a presolar SiC grain from the Murchison meteorite, an intergrowth of 2H and 3C polytypes. The selected area electron diffraction pattern for the entire grain is a composite of diffraction patterns from the 2H $[11\overline{2}0]$ and 3C [011] oriented SiC domains. A bright field image of the grain is shown along with progressively magnified high-resolution lattice images showing cross-lattice planes. Inset in the high-resolution image is a simulated lattice image calculated under defocus/thickness conditions that match the lattice fringes in the micrograph. Long-range 2H order is evident in the lattice images of the 2H SiC domain. From *Daulton et al.* (2003).

lowest-temperature SiC polytypes. Temperatures at which 2H SiC are known to grow and remain stable [~1470–1720 K (see *Daulton et al.*, 2003, and references therein)] largely fall within the temperature range predicted by equilibrium thermodynamics for SiC formation in circumstellar outflows (see section 4).

Because pressures in these outflows are low, SiC condensation cannot take place until temperatures drop well below 2000 K, less than the experimental formation temperatures of most SiC polytypes. Indeed, comparison of the equilibrium thermodynamics condensation temperatures with experimental data on the formation of SiC polytypes leads to the conclusion that *only* 2H and 3C polytypes are likely to form in circumstellar atmospheres, in agreement with observation.

Daulton et al. (2002, 2003) proposed a simple hypothesis to account for the observed polytypes and their relative abundances, namely that 3C SiC first condensed at small radii (higher temperatures) and 2H SiC condensed later at larger radii (lower temperatures) in AGB atmospheres. At intermediate radii in the SiC growth region, intergrowth grains might form directly or by 2H heteroepitaxial growth on preexisting 3C SiC grains that were transported to cooler regions in AGB mass outflows by stellar radiation pressure. The observed relative abundances 3C and 2H SiC are consistent with this hypothesis. Since the rate of grain nucleation from the gas varies as the square of the number density of gas species contributing to grain growth (McDonald, 1963), polytypes nucleating at higher temperatures and higher gas number densities should be more abundant than polytypes nucleating later at lower temperatures and lower number densities in the expanding outflow. The nucleation rate of lower temperature forms of SiC should also be reduced because of the prior removal of Si into the SiC already formed at higher temperatures. In accordance with these expectations, single crystals of 3C SiC, which formed at higher temperatures than 2H SiC and therefore at higher gas phase Si number densities, are far more numerous than single crystals of 2H SiC.

Reliable constraints on the conditions in AGB star outflows also come from the application of equilibrium thermodynamics to the chemical composition of presolar grains (see section 4). For example, *Lodders and Fegley* (1997) noted that the pattern of trace-element enrichment seen in "mainstream" presolar SiC is exactly mirrored in the elemental depletion patterns observed astronomically in the atmospheres of N-type carbon stars. They showed that these depletion patterns are consistent with the trace-element partitioning into condensing SiC predicted by equilibrium thermodynamics.

Information obtained by studying the external morphology of presolar SiC grains complements that gained by studying its internal structure. *Bernatowicz et al.* (2003) developed a technique involving gentle disaggregation of primitive meteorites, X-ray mapping by SEM, followed by high-resolution imaging in the field emission SEM, to locate presolar SiC grains and study their surfaces. These "pristine" SiC grain surfaces are in a state that reflects their natural history — their formation, journey through the ISM, incorporation into the solar nebula and meteorite parent body — rather than laboratory artifacts induced by the chemical etching that is generally used to isolate SiC for isotopic studies.

About 90% of pristine SiC grains are bounded by one or more crystal faces. Polygonal depressions (generally <100 nm deep) are observed in more than half of these crystal faces, and commonly have symmetries consistent with the structure of the 3C polytype (Figs. 4a–c). Comparison of these features with the surface features present on heavily etched presolar SiC grains from Murchison separate KJG (*Amari et al.*, 1994) indicate that the polygonal depressions on pristine grains are primary features, resulting from incomplete convergence of surface growth fronts during grain formation. The chemically etched presolar SiCs have high




Fig. 4. Field emission SEM images of pristine presolar SiC grains from Murchison exhibiting primary growth crystal faces $[(\mathbf{a})-(\mathbf{f})]$ and polygonal depressions $[(\mathbf{a})-(\mathbf{c})]$. Letter labels within panels indicate forms for cubic crystals: $\mathbf{c} = \text{cube}$, $\mathbf{o} = \text{octahedron}$; and $\mathbf{d} = \text{dodecahedron}$. Panels $(\mathbf{a})-(\mathbf{d})$ show "euhedral" crystals with well-developed faces. Panels (\mathbf{e}) and (\mathbf{f}) show subhedral crystals with few and/or imperfectly developed faces. From *Bernatowicz et al.* (2003).

densities of surface pits (probably etched linear defects) in addition to the polygonal depressions seen on pristine grains. The inferred defect densities are quite high (as much as 10^{8} – 10^{9} /cm²), about 10^{3} – 10^{4} × higher than in synthetic SiCs that are engineered to minimize defects. Taken together, the polygonal depressions and the high defect densities indicate rapid initial growth of presolar SiC that was kinetically quenched when the gas phase became too rarefied.

In their study of pristine SiC, Bernatowicz et al. (2003) confirmed an observation of Alexander et al. (1990), based on in situ characterization of SiC in meteorite matrices, that no other primary condensates are intergrown with or overgrown on presolar SiC. The absence of other primary condensates indicates that further growth or back-reaction with the gas phase became kinetically inhibited as the gas densities in the expanding AGB stellar atmospheres became too low. This has the important implication that primary oxide or silicate minerals sheathing SiC grains cannot have been responsible for their survival in the solar nebula. Silicon carbide volatilization experiments by Mendybaev et al. (2002) have shown that the lifetimes of presolar SiC grains exposed to a hot $(T \ge 900^{\circ}C)$ solar nebula are quite short (less than several thousand years) compared to nebular cooling timescales. The survival of the SiC grains that are found in meteorites, as well as the often exquisite state of preservation of their surfaces, thus implies that some SiC entered the solar nebula late and/or in its outer, cooler parts. However, there is evidence that some of the surviving presolar SiCs were surficially oxidized. Stroud and Bernatowicz (2005) studied a focused ion beam section of a pristine SiC grain by TEM that had a 10-30-nm rim of silicon oxide.

4. GRAPHITE FROM CARBON STARS

As noted in section 2, the isotopic compositions of graphites from the KFC1 separate of the Murchison meteorite (*Amari et al.*, 1994) indicate an origin in AGB stars for most of them. Ultramicrotome sections of many hundreds of these graphites have been the subject of detailed TEM studies (*Bernatowicz et al.*, 1996; *Croat et al.*, 2004, 2005a,b). Two basic spherule types are present. These are designated "onion-type" and "cauliflower-type" based on their external morphologies in SEM images. Transmission electron microscropy images of ultramicrotome slices of the graphite spherules show that structural differences, in the regularity of the stacking and in the long-range continuity of graphene sheets, lead to their two distinct external morphologies (Fig. 5).

The exteriors of onion graphites are well-crystallized graphitic layers that form concentric shells. Selected area electron diffraction (SAED) patterns from the onion layers (Fig. 6) show strong (002) rings formed by planes of atoms viewed edge-on (with their c-axes perpendicular to the electron beam). Low-magnification dark-field images show that the graphene planes are coarsely aligned over hundreds of nanometers, gradually curving to form the concentric layers of the onion. About two-thirds of the onion-type graph-

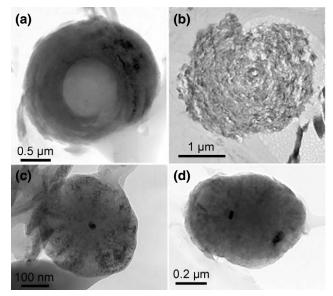


Fig. 5. Transmission electron microscopy bright-field images of 70-nm-thick ultramicrotome sections of presolar graphite grains from Murchison graphite separate KFC1 (*Amari et al.*, 1994): (a) Onion-type graphite with a nanocrystalline carbon core; (b) cauliflower-type graphite; (c) onion-type graphite with 26-nm central carbide crystal (metal composition $Ti_{80}V_7Fe_6Mo_3Zr_3Ru_1$); (d) onion-type graphite with Zr-Mo-Ti noncentral carbides (70 nm and 30 nm). These carbides have metal compositions $Zr_{83}Mo_{13}Ti_2Fe_2$ and $Zr_{86}Mo_{13}Ti_1$, respectively.

ites have cores of nanocrystalline C (Figs. 5a and 6a), consisting of small, randomly oriented graphene sheets with a mean diameter of ~3–4 nm. There is no evidence of (002) layer stacking, as in normal graphite, indicating that the graphene sheets in the cores are probably curled due to insertion of pentagonal configurations of C atoms into the overall hexagonal structure of the sheets (*Fraundorf and Wackenhut*, 2002). The shape of diffraction peak intensity profiles also indicates that as much as one-quarter of the mass of the cores may be in the form of polycyclic aromatic hydrocarbons (PAHs) or related structures (*Bernatowicz et al.*, 1996). Indeed, the presence of PAHs in the onion-type graphites has been confirmed directly by two-step laser desorption–laser ionization mass spectrometry (*Messenger et al.*, 1998).

Considering various possibilities for the formation of the onion-type graphites with nanocrystalline C cores, Bernatowicz et al. (1996) speculated that they formed in environments where few refractory minerals (see below) were available to serve as sites for heterogeneous nucleation, so that C condensation was delayed until homogeneous nucleation could occur at high supersaturation levels. In this scenario, the ensuing rapid condensation resulted in the formation of isolated aromatic networks (PAHs and graphene sheets) that coalesced to form the nanocrystalline cores, which subsequently were overgrown by graphite at reduced C partial pressures. Rare aggregates of onion-type graphites are also observed. These are composite objects that apparently were created when graphites that originally formed and grew separately became attached and were cemented together during subsequent C condensation.

Cauliflower-type graphites (Fig. 5b) show turbostratic layering, which consists of graphene sheets that are wavy and contorted. Some do show a roughly concentric structure with layers that diffract coherently over several hundred nanometers. Unlike the onion-type layering, however, these coherently scattering domains are of limited thickness (<50 nm). The lack of orderly stacking in the c-axis direction leads to loose-packed structures, with visible gaps in cross-section, and to an apparently lower density than for




Fig. 6. (a) Dark-field image of an ultramicrotome (~70-nm-thick) section of a rim-core onion-type graphite from Murchison separate KFC1 (*Amari et al.*, 1994). (b),(c) Selected area electron diffraction (SAED) patterns from separate \approx 300-nm regions of the section (with positions indicated by arrows). Note the powder-like diffraction pattern and absence of (002) and other stacking layer reflections from the core region. Line profiles of the diffracted intensity [(d),(e)] were taken from digitized SAED patterns (along the dotted line) and major diffraction peaks are indexed with the family of planes (hkl) from the known graphite structure.

onion-type graphites. Other cauliflowers are even less ordered, being devoid of concentric layers and consisting of coherent scattering domains with a maximum diameter of 20–30 nm. Whether onion-type and cauliflower-type graphites are formed in the same astrophysical environments is not known. Despite the fact that their C-isotopic compositions in KFC1 span the same range and are similarly distributed, and that both types contain internal crystals of refractory carbides often enriched in s-process elements like Mo, Zr, and Ru (see below), it seems probable that their different structures reflect (unknown) differences in the conditions of their formation.

Internal crystals of refractory carbides are commonly found inside graphite from AGB stars, in both the onion (Figs. 5c,d) and cauliflower types (e.g., Bernatowicz et al., 1991). These high-temperature condensates were evidently ubiquitous in the gas at the time that graphite began to form. Because only one ~70-nm ultramicrotome section of any given AGB graphite is typically examined, it is clear that the 16% frequency of occurrence of internal carbides is a strict lower limit on the fraction of graphite spherules actually containing internal grains. In some cases the carbides are nearly pure TiC (Fig. 5c). Many of the carbides, however, are solid solutions that show substantial enrichments above the solar ratios in Zr, Mo, and Ru, which are elements predominantly produced by the s-process. Carbide compositions can be dominated by these s-process elements, as in Zr-Mo-carbides with Ti present at only a few atomic percent (Fig. 5d). Carbides from onion-type graphites have an average geometrical mean size of 24 nm, and range from ~7 nm to a maximum of ~90 nm (Croat et al., 2005b). Textural evidence as well as compositional variation among carbides within a single graphite indicate that carbides form first and are then incorporated into the developing graphite, rather than forming later by exsolution (Bernatowicz et al., 1996). About 40% of carbide-containing graphites have an internal grain located at the spherule center (as in Fig. 5c), a clear indication of heterogeneous nucleation of graphite on preexisting carbides.

Because the AGB graphite spherules with carbides consist of at least two entirely different mineral phases, equilibrium thermodynamics may be used to constrain temperatures, pressures, and gas compositions in the grain formation environment, and these predictions can be checked against astronomical observation. Figure 7 displays condensation temperatures for graphite and various carbides as a function of the gas pressure and C/O ratio, under conditions of thermodynamic equilibrium. Only ratios C/O > 1 are shown, because it is only when the C number density exceeds that of O that sufficient C is available to form graphite and carbides (see Lodders and Fegley, 1995; Sharp and Wasserburg, 1995). The condensation temperatures for the carbides in Fig. 7 reflect solar abundances of these elements. It is clear that ZrC will condense before TiC, and MoC after TiC, over all pressures in the range shown. With increasing degrees of s-process enrichment of Mo and Zr, however, condensation temperatures of carbides formed from these elements increase (Lodders and Fegley, 1995). For s-process

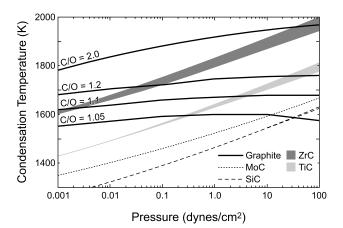


Fig. 7. Equilibrium condensation temperatures for various carbides and graphite as a function of total pressure and C/O ratio (from 1.05 to 2) for solar abundances of all elements but C. Condensation temperatures for ZrC, TiC, and SiC vary slightly with C/O and are displayed as envelopes. For these compounds, the lower boundary of the envelope is for C/O = 1.05, and the upper boundary is for C/O \ge 2.0. For MoC, the condensation temperature does not vary with C/O in the displayed pressure range. The condensation temperature of Mo₂C (not shown) is only a few degrees higher than for MoC at any given pressure. From *Bernatowicz et al.* (1996) using data from *Lodders and Fegley* (1995).

elemental abundances typical of carbon star outflows (~10– $100 \times$ solar), MoC condensation temperatures become comparable to those of TiC, and ZrC condensation temperatures increase to values ~7–10% greater than those shown.

Inspection of Fig. 7 shows that the graphite condensation temperature is relatively insensitive to pressure, but strongly dependent on C/O, while carbide condensation temperatures depend on pressure but are insensitive to C/O. Since the condensation curves of the carbides cross those of graphite, whether a given carbide will start forming before or after graphite depends on the ambient pressure. The higher the C/O ratio, the greater is the pressure required for carbides to condense before graphite. It is noteworthy that the condensation temperature for SiC is well below that of graphite at even the lowest C/O ratios, for all but the highest pressures shown. This is consistent with the fact that SiC has been observed in only one KFC1 graphite out of several hundred examined.

Presolar graphites with internal crystals of TiC can be used, for example, to place firm constraints on the C/O ratios of the AGB atmospheres in which they formed. Titanium carbide will condense before graphite at $P \ge 0.3$ dynes/cm² for C/O = 1.05, at $P \ge 3$ dynes/cm² for C/O = 1.1, and at $P \ge 30$ dynes/cm² for C/O = 1.2. However, the C/O ratio cannot be increased much beyond this if TiC is to condense before graphite and possibly serve as a nucleation center. As C/O approaches ~1.5, the required pressure reaches photospheric values for low- to intermediate-mass AGB stars [~700–1400 dynes/cm² (*Soker and Harpaz*, 1999)], but at the photosphere the temperature is far too high (~2200 K– 3400 K) for any grains to condense. Grains must instead condense in regions above the photosphere where both temperatures and pressures are much lower. The presolar graphites with nuclei of TiC thus indicate ratios of $1 \le C/O \le$ 1.2 in the circumstellar atmospheres where they formed, as originally argued by *Sharp and Wasserburg* (1995).

This prediction is robust, and moreover is consistent with astronomical observations of AGB stars. Using C/O ratios for carbon stars determined by *Lambert et al.* (1986), *Bergeat et al.* (2001) calculated the mean C/O for variable carbon (CV) stars, and arrived at a mean C/O = 1.15 ± 0.16 . These astronomical C/O ratios compare very favorably with the constraints on C/O derived from the interpretation of presolar graphite compositions and microstructures based on thermochemical calculations. The plausibility of the C/O ratios inferred from equilibrium thermodynamics means that reasonable confidence can be placed in the correlated physical inferences about temperatures and pressures in the circumstellar environments where the graphite and carbide grains formed.

Circumstellar grains are important not only because they provide solid matter to the ISM, but also because they play an important role in the dynamical evolution of AGB stars. The general understanding is that shocks in the stellar atmosphere above the photosphere enhance the gas density, promoting the condensation of dust. Copious mass loss from the star occurs largely because the dust is coupled to the stellar radiation field, which accelerates grains by radiation pressure. Momentum is in turn transferred to gas molecules by collisions with grains. The dust/gas mixture is effectively a two-component fluid whose motion and atmospheric structure are dynamically coupled: The radiation pressure on the grains determines the velocity field of the outflow and thus the density distribution, while the density distribution itself determines the conditions of radiative transfer within the outflow and thus the effective radiation pressure (see Bowen, 1988; Netzer and Elitzur, 1993; Habing et al., 1994; Ivezic et al., 1998; Winters et al., 2000).

For the special case of spherically symmetric mass outflows, the mass-loss rate M is given by the continuity relation

$$\dot{M} = 4\pi R^2 \rho(R) v(R) \tag{2}$$

where R is the radial distance from the center of the star, and $\rho(R)$ and v(R) are the density and outflow speed at R, respectively. If one applies the density constraints provided by equilibrium thermodynamics discussed above to equation (2), the predicted mass-loss rates are far in excess of the maximum observed mass-loss rates for carbon stars (a few $10^{-4} M_{\odot}/yr$). As noted above, C/O ~ 1.1 for CV stars requires that the pressure P \geq 3 dynes/cm² in the stellar atmosphere for TiC to condense before graphite. For outflow speeds in grain formation regions (typically at radii R ~ 3 AU) that are as little as 5% of terminal outflow speeds (~10–20 km/s) of AGB stars, equation (2) yields mass-loss rates \dot{M} in excess of $10^{-3} M_{\odot}/yr$.

As the above calculation shows, if we use the gas pressures demanded by equilibrium thermodynamics, the inferred mass-loss rate for symmetrically distributed circumstellar matter is simply too large. Alternatively, if we use gas pressures that would be consistent with the observed mass loss rates in (assumed) spherically symmetric mass outflows, it is impossible to produce grains nearly as large as observed for presolar condensates. Indeed, were it not for the fact that circumstellar grains of micrometer-sized graphite are available for study in the laboratory, one would probably infer that only submicrometer-sized graphite grains could be produced in spherically symmetric AGB outflows, and we would certainly not have predicted the occurrence of refractory carbides inside of them. Yet, such grains do exist, and we must account for them. The necessary resolution to this problem is that the mass outflows of the carbon stars responsible for presolar graphites that contain carbides must depart radically from spherical symmetry, perhaps in the form of clumps or jets with enhanced densities and pressures (Bernatowicz et al., 1996, 2005; Chigai et al., 2002). This inference is consistent with astronomical observations of carbon stars with the highest mass-loss rates, such as the nearest (and best studied) carbon star IRC +10216. Weigelt et al. (1998), using speckle-masking interferometry, showed that the mass outflow from this star is neither spherically symmetric nor homogeneous, but is highly fragmented. They concluded that IRC +10216 appears to be in a very advanced stage of its evolution, probably in a phase immediately preceding its departure from the AGB.

The outflow velocity fields in the AGB circumstellar environment that are derived from detailed dynamical models (e.g., Ivezic et al., 1998), considered in conjunction with formation temperatures implied by equilibrium thermodynamics and radiative equilibrium in the outflow, imply that the time intervals available for the growth of graphite are relatively short, on the order of a few years (Bernatowicz et al., 2005). These short time intervals cannot produce circumstellar graphites of the sizes observed as presolar grains (~1 µm diameter in KFC1) in spherically symmetric outflows, even under the most ideal grow conditions (perfect sticking efficiency, no evaporation, no depletion of gas species contributing to grain growth). This again points to the origin of circumstellar graphite in highly evolved CV stars that have inhomogeneous and clumpy mass outflows with enhanced densities and gas pressures.

5. GRAPHITE FROM SUPERNOVAE

The physical and chemical properties of graphite spherules formed in SN ejecta are quite different from those of spherules originating around AGB stars. The distinctions seem, at least in part, to reflect the disparities in hydrodynamics, in pressures, in gas compositions, and in grain-formation timescales in the two environments. Although dust condensation in SN ejecta has been unambiguously observed (*Meikle et al.*, 1993; *Roche et al.*, 1993; *Wooden et al.*, 1993; *McCray*, 1993), only limited inferences can be drawn from the astronomical observations regarding the composition and physical characteristics of the dust. Silicate formation has been inferred in various spectra from SN remnants (e.g., *Arendt et al.*, 1999). Unfortunately, SN 1987A, which provided the best evidence for dust condensation in core-collapse SN, had a featureless spectrum with no evidence of silicate or SiC formation. This spectrum is consistent with the condensation of graphite and/or Fe grains (*Wooden*, 1997), but the identification is tenuous because of the featureless nature of the IR spectra of these minerals. In general, IR astronomy can determine when and where dust has formed around SN, but is limited in its ability to characterize SN dust in terms of its mineralogy, chemical composition, or size. Given these limitations, the isotopic, chemical, and mineralogical studies of SN dust grains in the laboratory presently provide an alternative and exquisitely detailed source of information on grain formation in SN ejecta.

Low-density graphite spherules from density separate KE3 (1.65–1.72 g cm⁻³) of the Murchison meteorite often have large excesses in ¹⁸O and ²⁸Si, indicative of a supernova origin (Amari et al., 1995a). Transmission electron microscope examination of ultramicrotome sections of these SN graphites (Bernatowicz et al., 1998, 1999; Croat et al., 2003) reveal concentric turbostratic layers with a degree of graphitization intermediate between the onion and cauliflower types of graphite from AGB stars. The KE3 SN graphites are generally larger (4-12 µm) than the KFC1 graphites from carbon stars and have high abundances (25-2400 ppm) of internal TiC crystals (Figs. 8a,b), with a single graphite in some cases containing hundreds of them. The TiC size distributions among SN graphites are quite variable, with the geometrical mean TiC size ranging from 30 to 230 nm. Some, despite having similar total TiC abundances, have very different grain size distributions, and there

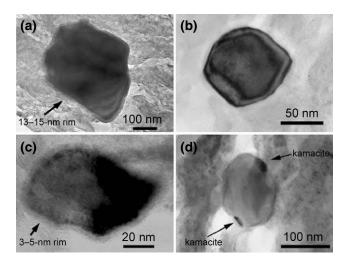


Fig. 8. Transmission electron microscopy bright-field images of internal grains in supernova graphites from Murchison graphite separate KE3 (*Amari et al.*, 1995b): (a) TiC with an amorphous rim from spherule KE3e10; (b) euhedral TiC crystal from KE3e6 (the light and dark bands are thickness fringes); (c) kamacite grain with an amorphous rim from spherule KE3d8 (*Bernatowicz et al.*, 1999); (d) subhedral TiC from KE3e6 with epitaxial kamacites on opposite (111) TiC faces. From *Croat et al.* (2003).

is no obvious scaling relationship between the size of the graphite and the mean size of its internal grains.

Composite TiCs with iron-nickel subgrains and solitary kamacite grains are also found in KE3 graphites (Figures 8c,d). In the composite grains, the Fe phases are kamacite (0-24 atom% Ni) and taenite (up to 60 atom% Ni) epitaxially grown onto one or more TiC faces. This is direct, unambiguous evidence of Fe condensation in SN ejecta. The chemical variations among internal TiC grains (see below), as well as the presence of epitaxial Fe phases on some TiCs, clearly indicate that the phase condensation sequence was TiC, followed by the Fe phases (only found in some KE3 graphites) and finally graphite. Since graphite typically condenses at a higher temperature than Fe at low pressures ($<10^{-3}$ bars) in a gas with C > O and otherwise solar composition, the observed condensation sequence implies a relative Fe enrichment in the gas or greater supersaturation of graphite relative to iron.

Examination of multiple ultramicrotome sections of each large spherule permits a determination of three-dimensional radial distances of internal crystals from the spherule center (based on the location of the crystal within the section and the section diameter). Since these radial distances are a rough measure of the time at which the internal grain was incorporated into the graphite, temporal trends in various chemical and physical properties of grains in the ejecta can sometimes be discerned. Figure 9 shows the V/Ti atomic ratio vs. radial distance from the graphite center in spherule KE3e3, for roughly 150 TiCs. Clear increases in the V/ Ti ratio vs. radial distance are evident. This trend, also seen in other KE3 graphites, is probably due to chemical evolution of the TiCs in the ambient gas with time. Vanadium carbide, although soluble in TiC, is less refractory and condenses at a substantially lower temperature (cf. Lodders and Fegley, 1995). Thus, TiCs found toward the graphite exterior, which were probably exposed to the gas for longer times and at lower temperatures prior to capture by the graphite, incorporated more V. The observed trend in V/Ti suggests that this ratio was continually evolving in the TiCs before they were incorporated into the graphite, but ceased evolving once the TiC was fully encased.

There is typically a decrease in the number density of internal grains as a function of increasing radial distance (therefore later graphite condensation times) from the SN graphite centers. This is shown in Fig. 9, in which the volume of graphite spherule KE3e3 has been subdivided into 10 spherical shells of equal volume, with the number of TiCs counted in each shell. The number of internal TiCs is clearly higher in the central shells than in the outermost ones. If the TiCs already present in the gas were accreted onto growing graphite spherules, the mechanism of their capture is essentially the same as that of the C-bearing molecules contributing to graphite growth. That the relative numbers of molecules and TiCs captured in a given time interval is not constant requires a change either in their relative abundance or in their relative sticking probabilities. One possibility is a progressive increase in the effective

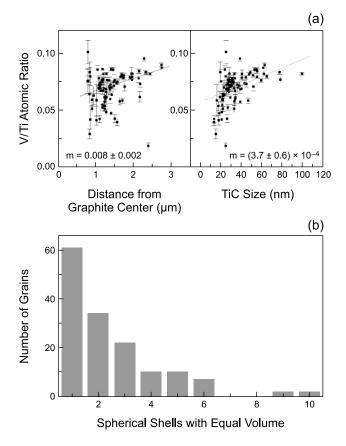


Fig. 9. Trends of internal TiC crystals in supernova graphite spherule KE3e3 from Murchison. (a) Vanadium/titanium atomic ratios as a function of three-dimensional radial distance from the spherule center, and as a function of TiC grain size. Slopes obtained from linear least-squares fits to the data are indicated. (b) Titanium carbide number density in 10 successive spherical shells of equal volume, starting at the graphite center. From *Croat et al.* (2003).

sticking probability of C-bearing molecules onto graphite, relative to TiC, over the time of graphite growth. This is most simply explained if we assume that the sticking probability of the molecules contributing to graphite growth increases with decreasing ambient temperature, resulting in a smaller number density of TiCs in graphite at greater spherule radii. Alternatively, the relative abundance of TiCs in the gas could have decreased over time if the TiCs had a substantially higher sticking probability than C-bearing molecules, and were more rapidly depleted from the gas.

Titanium carbide morphologies reflect variable degrees of "weathering" in the SN outflow. Most TiCs (about 90%) are euhedral to subhedral, with primary growth faces somewhat corroded but still clearly defined (Fig. 8b). Some KE3 TiCs are surrounded by an amorphous or nearly amorphous rim layer 3–15 nm thick, partially or completely enveloping the grain (Fig. 8a). Rims have also been observed on metal grains in KE3 graphite (Fig. 8c). Rimmed grains are ubiquitous, and constitute up to nearly half of the TiC population in some graphites. The partially amorphous rims (3–

15 nm) seen on both TiC and kamacite grains are comparably thick and related in composition to their host grains (Bernatowicz et al., 1999). Given these observations, at least two grain alteration mechanisms may be conceived: particle irradiation and chemical corrosion. The rims resemble the solar-wind damage features seen on lunar soil grains, which have ~50-nm-thick amorphous rims caused by irradiation with ~1 keV/nucleon (~400 km/s) H and He ions (cf. Keller and McKay, 1997). Titanium carbides and kamacite grains forming in SN ejecta may also have been exposed to particle irradiation, a kind of "reverse solar wind," due to collisions between the grains and slower-moving parcels of gas. Fingers of gas are ejected at high velocities (~104 km/s) in SN due to Rayleigh-Taylor instabilities (Wooden, 1997). In such an environment, a drift velocity $\Delta v \sim 100$ km/s between the grains and slower-moving parcels of gas is plausible, being at most only a few percent of the mass outflow speed. A drift velocity of this magnitude is a factor of several less than the solar wind speed, and so damaged regions less thick (~10 nm) than those observed on lunar grains are reasonable.

Alternatively, damaged rims could result from chemical corrosion, provided that gas conditions were to change with time to a state in which the TiCs and kamacites were no longer stable. However, this seems less likely given that comparably thick rims are found on compositionally dissimilar phases. Moreover, in the case of KE3e3, where ~6% of the TiCs have rims, the TiC size vs. radial distance trends indicate that most of the TiCs were still growing at the time they were incorporated into their host graphite, so the gas environment could not be simultaneously corroding and growing TiCs. In general, the diversity in TiC properties suggests that TiCs formed first and had substantially diverse histories prior to incorporation into the graphite, implying some degree of turbulent mixing in the SN outflows.

The TEM observations allow inferences to be made about the typical physical conditions in the SN ejecta where the grains condensed. Given the TiC sizes and abundances, the gas was evidently quite dusty. From the observed range in TiC sizes of ~20 nm to ~500 nm, the minimum Ti number densities in the gas (assuming ~1 yr growth time and T ~ 1800 K) are inferred to be ~7 \times 10⁴ to ~2 \times 10⁶ atoms/ cm³, respectively. Although the gas composition is clearly not solar, for scale, these number densities would correspond to a range in total pressure from ~0.2 dynes/cm² to \sim 5.0 dynes/cm² in a gas of solar composition. They also correspond to minimum TiC grain number densities of ~3 × 10^{-4} to ~0.2 grains/cm³, assuming complete condensation of Ti in TiC. The TiC number densities imply a maximum average ratio of TiC grain separation distance in the gas to grain diameter of $\sim 3 \times 10^5$ to $\sim 1 \times 10^6$ (Croat et al., 2003).

In contrast to the Murchison KFC1 graphites, Zr- Ru- Mocarbides are *not* observed in SN graphites. This is independent evidence that the weak s-process, from ${}^{22}\text{Ne}(\alpha,n){}^{25}\text{Mg}$ in the He-burning cores of stars massive enough to for SN, does not give rise to large enough neutron exposures to elevate the abundances of these elements to anything close the levels seen in the carbides from AGB stars (see *Meyer and Zinner*, 2006).

6. METEORITIC NANODIAMONDS

The most abundant refractory carbonaceous mineral in chondrites is nanometer-sized diamond. Nanodiamonds were first isolated from chondrites by destructive chemical dissolution of meteorite matrices (Lewis et al., 1987). The bulk C-isotopic compositions of nanodiamond separates measured by stepped combustion of acid dissolution residues of various carbonaceous, ordinary, and enstatite chondrites are all close to the solar mean, with $\delta^{13}C = -32.5$ to -38.8%(Russell et al., 1996). Although the mean C-isotopic composition of nanodiamonds is essentially solar, there is sufficient isotopic evidence implying that at least some meteoritic nanodiamonds are of presolar origin. Nanodiamond separates from acid dissolution residues of chondrites are linked to various isotopic anomalies in H (Virag et al., 1989), N (Arden et al., 1989; Russell et al., 1991, 1996), Sr (Lewis et al., 1991), Pd (Mass et al., 2001), Te (Richter et al., 1997; Mass et al., 2001), Xe (Lewis et al., 1987), and Ba (Lewis et al., 1991). However, only the anomalous Xe and Te associated with SN provide tenable evidence for a presolar origin for at least a subpopulation of the diamonds (Zinner, 2004; Daulton, 2005). Definitive isotopic evidence of a presolar origin for all or part of the population remains elusive because of the extremely small size of the diamonds. Meteoritic nanodiamonds have effective diameters, defined as the square root of their TEM projected cross-sectional areas, that range between 0.1 nm and 10 nm with a median of the distribution of 2.58 nm and 2.84 nm for diamonds isolated from the Murchison and Allende carbonaceous chondrites, respectively (Daulton et al., 1996). This is consistent with earlier, indirect and lower spatial-resolution size measurements by TEM (Lewis et al., 1989; Fraundorf et al., 1989).

The smallest mineral grains that can be analyzed isotopically by the most advanced generation of secondary ion mass spectrometry (SIMS) instruments, the NanoSIMS, are ~0.1 µm. This is several orders of magnitude larger than meteoritic nanodiamonds. Presently, there are no instruments capable of measuring the isotopic compositions of an individual nanocrystal. In fact, even if there were, the only element in an individual nanodiamond whose isotopic composition could be feasibly measured is that of the primary element C. For example, an average meteoritic nanodiamond contains a mere several thousand C atoms (between $1.0 \times 10^3 - 7.5 \times 10^3$) and only tens of N atoms (<100), where N is the second most abundant trapped element [1800-13,000 ppm by mass (Russell et al., 1996)] following surface bound H [10-40 atom% (Virag et al., 1989)]. Since there is only one trapped noble gas atom per tens of average-sized meteoritic nanodiamonds, measurement of isotopic compositions of trapped noble gases in individual meteoritic nanodiamonds is impossible. The situation is more extreme for isotopically anomalous Xe and Te,

for which there is only one trapped Xe or Te atom per millions of mean-sized meteoritic nanodiamonds (see *Zinner*, 2004; *Daulton*, 2005). Consequently, all isotopic measurements of meteoritic nanodiamonds are of elements/gases extracted from billions of individual diamonds. In sharp contrast, the other known presolar minerals are submicrometer to micrometer in size and large enough that isotopic measurements can be performed on individual grains. The origin of meteoritic nanodiamond thus remains largely enigmatic because of its grain size.

Several hypotheses have been put forth for the origin of meteoritic nanodiamonds. Supernovae have been suggested as a source based on the inseparable presence of isotopically anomalous Xe [termed Xe-HL (Lewis et al., 1987)] of probable SN origin, indicating some meteoritic nanodiamonds formed in, or at least were associated with, SN. However, the high abundance of nanodiamonds in chondrites [matrix normalized ~1400 ppm in Murchison (Huss, 1997)] suggests a prolific dust source. Although SN are the major contributors of gaseous matter in the ISM, they are not the dominant source of condensed matter. This has led to the suggestion that AGB stars or even the solar nebula are dominant sources. The latter is consistent with normal bulk C-isotopic composition of meteoritic nanodiamonds. In fact, Dai et al. (2002) interpreted the presence of nanodiamonds in IDPs conjectured to originate from asteroids, and their absence in IDPs conjectured to originate from comets, as a possible argument for nanodiamond formation in the inner solar system. Alternatively, the ensemble average of myriad nanodiamonds from a wide variety of stellar sources may simply mirror the solar mean.

A number of mechanisms have been proposed for nanodiamond formation in SN; these include formation by low-pressure condensation, similar to chemical vapor deposition (CVD), in expanding gas ejecta (*Clayton et al.*, 1995); shock metamorphism of graphite or amorphous-C grains in the ISM driven by high-velocity (grain impact grain) collisions in SN shock waves (*Tielens et al.*, 1987); annealing of graphite particles by intense ultraviolet radiation (*Nuth and Allen*, 1992); and irradiation-induced transformation of carbonaceous grains by energetic ions (*Ozima and Mochizuki*, 1993). Condensation by CVD mechanisms in circumstellar atmospheres of carbon stars has been proposed (*Lewis et al.*, 1987). Nanodiamond formation in the solar nebula (*Dai et al.*, 2002), presumably by CVD, has also been proposed.

Microstructures of materials are heavily dependent on growth mechanisms, physical conditions during formation, and postformation alteration mechanisms. Therefore, to evaluate several of the formation theories for meteoritic nanodiamonds, *Daulton et al.* (1996) used HR-TEM to compare nanodiamonds synthesized by shock metamorphism (*Greiner et al.*, 1988) and CVD (*Frenklach et al.*, 1991) to those isolated from the Allende and Murchison carbonaceous chondrites. Although changes in experimental conditions can result in a range of growth features and affect the proportion of nanodiamonds synthesized by any given process, microstructural features should exist that are

TABLE 1. Nanodiamond microstructures.

	Shock	Meteoritic	CVD
Twins/Single-Crystals	2.48	1.28	1.25
Linear Twins/Nonlinear Twins	2.72	0.87	0.36
Star Twins/All Twins	0.04	0.09	0.23
Dislocations	yes	no*	no*

*Not observed.

uniquely characteristic of specific formation mechanisms exclusive to either condensation or shock metamorphism. In fact, such features were identified in the synthesized nanodiamonds, and when compared to the microstructures of nanodiamonds from Allende and Murchison, they indicated that the predominant mechanism for meteoritic nanodiamond formation is vapor condensation. The results of the *Daulton et al.* (1996) study represent the only detailed microstructural data on meteoritic nanodiamonds to date, and are summarized in Table 1.

In cubic diamond, twinning along {111} planes is common and results when the stacking sequence of {111} planes is abruptly reversed, e.g., {AaBbCcBbAa}. In coincident site lattice notation, this twin structure is described as a first-order $\Sigma = 3$ {111} twin. The interface at a $\Sigma = 3$ twin boundary is one of the lowest-energy lattice defects, so cubic nanocrystals can form $\Sigma = 3$ twin structures relatively easily to accommodate growth constraints. Thus, $\Sigma =$ 3 twin microstructures can provide a diagnostic indicator for different nanodiamond formation mechanisms.

Multiple $\Sigma = 3$ twins are relatively common microstructures in nanodiamonds and occur in two configurations. The first type (linear) exhibits parallel $\Sigma = 3$ {111} twin boundaries that terminate at the crystal surface (Fig. 10). The second type (nonlinear) is characterized by oblique $\Sigma = 3$ {111} twin boundaries that terminate either at crystal surfaces, twin boundary intersections, or both (Fig. 10). Important differences become apparent when the relative abundances of twin microstructures are compared in the synthesized diamonds (Fig. 11). First, the ratio of twinned crystals to single crystals in shock-synthesized diamonds (2.48; Table 1) is a factor of 2 higher than for those synthesized by CVD (1.25). Since reentrant corners of twinned crystals are associated with increased growth rates over single crystals (Angus et al., 1992), this suggests that the mean growth rate for shock-synthesized diamonds is greater than the mean growth rate of CVD-synthesized diamonds. Nanodiamonds synthesized by detonation must have experienced rapid thermal quenching to escape graphitization after the passage of the shock front. Those nanodiamonds that survived must have experienced high growth rates. The ratio of twinned crystals to single crystals in the meteoritic nanodiamonds (1.28; Table 1) suggests growth rates similar to those of the CVD-synthesized diamonds.

Second, linear twins dominate over nonlinear twins in shock-synthesized nanodiamonds. During detonation syn-

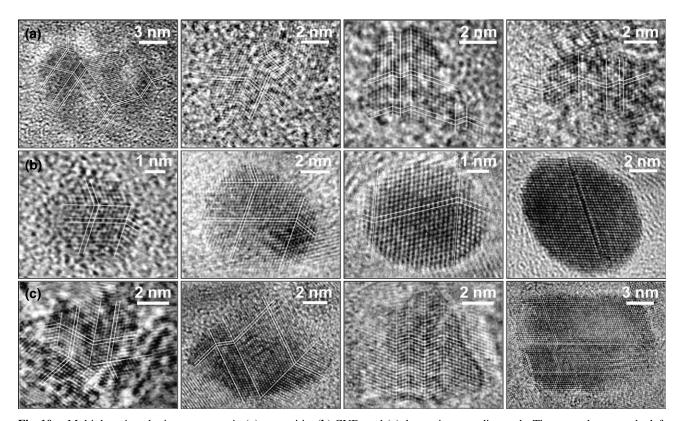


Fig. 10. Multiply twinned microstructures in (a) meteoritic, (b) CVD, and (c) detonation nanodiamonds. The two columns to the left are nonlinear multiple twins and the two columns to the right are linear multiple twins.

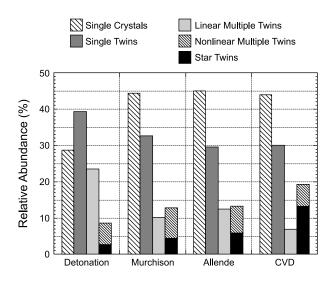


Fig. 11. Normalized distribution of $\Sigma = 3$ twin microstructures for nanodiamonds synthesized by detonation shock (*Greiner et al.*, 1988) and CVD (*Frenklach et al.*, 1991) as well as those isolated from the chondrites Murchison and Allende. Unobstructed and isolated nanodiamonds exhibiting clear cross-lattice fringes were classified by their twin type. Statistics are based on 209 (detonation), 372 (Murchison), 257 (Allende), and 130 (CVD) individual nanodiamonds (a total of 968 nanodiamonds).

thesis of nanodiamonds, large, highly anisotropic shock pressure gradients would momentarily exist. Following a shock-induced carbonaceous grain-on-grain collision, partially molten material would rapidly solidify behind planar shock fronts. Furthermore, any potential nanodiamond condensation at high-pressure shock fronts would occur within highly anisotropic conditions. In both cases, crystallization should occur along planar growth fronts producing microstructures dominated by parallel twin boundaries. Consistent with this interpretation, the shock-synthesized nanodiamonds display a distribution of multiple twins dominated by parallel twin boundaries. The direction of growth is presumably related to the geometry of the shock front and direction of the pressure gradients. In sharp contrast, the CVD- synthesized nanodiamonds are dominated by nonlinear multiple twins indicative of isotropic growth. The multiply twinned structures of meteoritic nanodiamonds more closely resemble CVD nanodiamonds.

The most striking nonlinear, multiply twinned configurations correspond to symmetric multiply twinned particles (MTPs). Nanodiamonds synthesized by direct nucleation and homoepitaxial growth from the vapor phase have a large abundance of decahedra MTPs that have pseudo-five-fold or star morphology (Fig. 12). Similar to CVD nanodiamonds, star twins are relatively common growth features in the meteoritic nanodiamonds. In contrast, star twins are relatively rare in shock synthesized nanodiamonds with an abundance at least a factor of 2 less than meteoritic nanodiamonds (Fig. 11). The coherent twin boundaries present in the star twins are indicative of radial (isotropic) growth, as would be possible from the direct nucleation and homoepitaxial




Fig. 12. Star twin microstructures in (a) meteoritic nanodiamond from Allende, (b) CVD-synthesized nanodiamond, and (c) shock-synthesized nanodiamond.

growth from a locally uniform supersaturated gas such as in a CVD-type process. Star-twin microstructures would not be expected from the highly anisotropic shock-induced metamorphism of carbonaceous grains. The nonlinear multiple-twin crystals (including MTPs) observed in detonation soot residues might have formed by a less-efficient mechanism occurring within the rarefaction wave of the expanding shock front. Vaporization of a fraction of the precursor carbonaceous material in the shock heating event could supersaturate the partially ionized gas in C. Given favorable conditions, vapor condensation might occur after the passage of the shock front leading to nanodiamond nucleation and growth.

In contrast to twin and stacking fault structures, dislocations represent relatively high-energy defects because their cores contain disrupted nearest-neighbor bonds and significant bond distortion. Whereas the formation of twins and stacking faults is influenced by low-energy processes, the formation of dislocations requires relatively high-energy processes. This is especially the case for diamond, which has strong sp³ C bonds. For example, epitaxial dislocations are common in CVD diamond films and result from strain induced at the substrate interface and at interfaces where two growing crystals impinge at an arbitrary angle. High dislocation densities also develop in natural diamond to accommodate lattice distortions around mineral inclusions and plastic deformation caused by shear stresses in Earth's upper mantle. In contrast, the situation is disparate for nanocrystals, where perhaps only a few mechanisms are available to form high-energy defects. Martensitic-type mech-




Fig. 13. Shock-synthesized nanodiamonds containing dislocations. The superimposed lines illustrate the missing <111> half planes. Insets display nonannotated dislocation images.

anisms occurring behind shock fronts can leave a high density of residual dislocation defects in the transformation product (*Daulton et al.*, 1996). Shock-synthesized nanodiamonds exhibit a small population of grains that contain dislocations with disorder (Fig. 13). In contrast, dislocations are not expected to form in nanometer grains that nucleated directly from the vapor phase, and indeed, no such defect structures were observed in the CVD-synthesized nanodiamonds.

No analogous dislocations were observed in the Allende and Murchison nanodiamonds. It is unlikely that the acid dissolution used to isolate meteoritic nanodiamonds destroyed those with dislocations. Detonation soot residues were subjected to acid treatments to purify diamond products (Greiner et al., 1988), although not as extensive as the treatments used to isolate nanodiamonds from chondrites. Nevertheless, the detonation soot residues still retain nanodiamonds with dislocations. Furthermore, thermal processing of the Murchison and Allende parent bodies was probably insufficient to remove dislocations by annealing or destroying dislocation-containing diamonds. Noble gas abundances in nanodiamonds suggest mild thermal processing in Murchison with only minimal loss of nanodiamonds (Huss and Lewis, 1995). Although Allende experienced greater thermal processing than Murchison, a significant amount of surface-bound H with D excesses is retained by its nanodiamonds (Carey et al., 1987; Virag et al., 1989). Temperatures required to anneal dislocations would be more than sufficient to desorb surface H, resulting in a significant depletion of any D excess. Lack of dislocation microstructures in meteoritic nanodiamonds is probably a primary feature of formation, and therefore suggests that the majority of meteoritic nanodiamonds did not form by shock metamorphism.

Microstructures of nanodiamonds isolated from Allende and Murchison, for the most part, are similar to those of CVD-synthesized nanodiamonds and dissimilar from those of the shock-synthesized nanodiamonds (Table 1). Twin microstructures of meteoritic nanodiamonds suggest isotropic growth conditions, and the lack of dislocations is inconsistent with shock processes. These observations suggest that the predominant mechanism responsible for the formation of meteoritic nanodiamonds is low-pressure condensation, similar to CVD. This conclusion is based on direct microstructural evidence, independent of any models for astrophysical processes or environments (e.g., AGB stars, SN, or the solar nebula). If shock metamorphism (most probably occurring in SN) contributed to the population of nanodiamonds in meteorites, then certainly shock-formed nanodiamonds represent a minor subpopulation, since the majority of the meteoritic nanodiamonds do not exhibit microstructures indicative of anisotropic shock.

Acknowledgments. This chapter is based upon work partially supported by NASA under contracts NNG04GG13G (T.J.B., T.K.C.) and W-10246 (T.L.D.), issued through the Office of Space Science and NRL through the Office of Naval Research (T.L.D.).

REFERENCES

- Alexander C. M. O'D., Swan P., and Walker R. M. (1990) In situ measurement of interstellar silicon carbide in two CM chondrite meteorites. *Nature*, 348, 715–717.
- Amari S., Lewis R. S., and Anders E. (1994) Interstellar grains in meteorites: I. Isolation of SiC, graphite, and diamond; size distributions of SiC and graphite. *Geochim. Cosmochim. Acta*, 58, 459–470.
- Amari S., Zinner E., and Lewis R. S. (1995a) Large ¹⁸O excesses in circumstellar graphite grains from the Murchison meteorite: Indication of a massive-star origin. *Astrophys. J. Lett.*, 447, L147–L150.
- Amari S., Lewis R. S., and Anders E. (1995b) Interstellar grains in meteorites: III. Graphite and its noble gases. *Geochim. Cosmochim. Acta*, 59, 1411–1426.
- Amari S., Nittler L. R., Zinner E., Gallino R., Lugaro M., and Lewis R. (2001) Presolar SiC grains of type Y: Origin from low metallicity asymptotic giant branch stars. *Astrophys. J.*, 546, 248–266.
- Amari S., Zinner E., and Lewis R. S. (2004) Isotopic study of presolar graphite in the KFC1 separate from the Murchison meteorite (abstract). *Meteoritics & Planet. Sci.*, 39, A13.
- Angus J. C., Sunkara M., Sahaida S. R., and Glass J. T. (1992) Twinning and faceting in early stages of diamond growth by chemical vapor deposition. J. Mater. Res., 7, 3001–3009.
- Arden J. W., Ash R. D., Grady M. M., Wright I. P., and Pillinger C. T. (1989) Further studies on the isotopic composition of interstellar grains in Allende: 1. Diamonds (abstract). In *Lunar* and Planetary Science XX, pp. 21–22. Lunar and Planetary Institute, Houston.
- Arendt R. G., Dwek E., and Moseley S. H. (1999) Newly synthesized elements and pristine dust in the Cassiopeia A supernova remnant. *Astrophys. J.*, 521, 234–245.
- Bennett C. L., Halpern M., Hinshaw G., Jarosik N., Kogut A., Limon M., Meyer S. S., Page L., Spergel D. N., Tucker G. S., Wollack E., Wright E. L., Barnes C., Greason M. R., Hill R. S., Komatsu E., Nolta M. R., Odegard N., Peiris H. V., and Weiland J. L. (2003) First year Wilkinson Microwave Anisotropy Probe (WMAP) observations: Preliminary maps and basic results. Astrophys. J. Suppl. Ser., 148, 1–27.
- Bergeat J., Knapik A., and Rutily B. (2001) The effective temperatures of carbon-rich stars. Astron. Astrophys., 369, 178–209.
- Bergeat J., Knapik A., and Rutily B. (2002a) Carbon-rich giants in the HR diagram and their luminosity function. *Astron*. *Astrophys.*, 390, 967–986.
- Bergeat J., Knapik A., and Rutily B. (2002b) The pulsation modes and masses of carbon-rich long period variables. *Astron. Astrophys.*, 390, 987–999.
- Bernatowicz T. J. and Walker R. M. (1997) Ancient stardust in the laboratory. *Phys. Today*, 50(12), 26–32.
- Bernatowicz T. J. and Zinner E., eds. (1997) Astrophysical Implications of the Laboratory Study of Presolar Materials. American Institute of Physics, New York. 750 pp.
- Bernatowicz T. J., Amari S., Zinner E. K., and Lewis R. S. (1991) Interstellar grains within interstellar grains. *Astrophys. J. Lett.*, 373, L73–L76.
- Bernatowicz T. J., Cowsik R., Gibbons P., Lodders K., Fegley B., Amari S., and Lewis R. (1996) Constraints on stellar grain formation from presolar graphite in the Murchison meteorite. *Astrophys. J.*, 472, 760–782.
- Bernatowicz T. J., Amari S., Messenger S., and Lewis R. (1998)

Internal structure and composition of presolar graphites from supernovae (abstract). In *Lunar and Planetary Science XXIX,* Abstract #1393. Lunar and Planetary Institute, Houston (CD-ROM).

- Bernatowicz T. J., Bradley J., Amari S., Messenger S., and Lewis R. (1999) New kinds of massive star condensates in a presolar graphite from Murchison (abstract). In *Lunar and Planetary Science XXX*, Abstract #1392. Lunar and Planetary Institute, Houston (CD-ROM).
- Bernatowicz T. J., Messenger S., Pravdivtseva O., Swan P., and Walker R. M. (2003) Pristine presolar silicon carbide. *Geochim. Cosmochim. Acta*, 67, 4679–4691.
- Bernatowicz T. J., Akande O. W., Croat T. K., and Cowsik R. (2005) Constraints on grain formation around carbon stars from laboratory studies of presolar graphite (abstract). In *Lunar and Planetary Science XXXVI*, Abstract #1509. Lunar and Planetary Institute, Houston (CD-ROM).
- Bowen G. H. (1988) Dynamical modeling of long-period variable star atmospheres. *Astrophys. J.*, 329, 299–317.
- Carey W., Zinner E., Fraundorf P., and Lewis R. S. (1987) Ion probe and TEM studies of a diamond bearing Allende residue. *Meteoritics*, 22, 349–350.
- Chigai T., Yamamoto T., and Kozasa T. (2002) Heterogeneous condensation of presolar titanium carbide core-graphite mantle spherules. *Meteoritics & Planet. Sci.*, *37*, 1937–1951.
- Clayton D. D. and Nittler L. R. (2004) Astrophysics with presolar stardust. Annu. Rev. Astron. Astrophys., 42, 39–78.
- Clayton D. D., Meyer B. S., Sanderson C. I., Russell S. S., and Pillinger C. T. (1995) Carbon and nitrogen isotopes in type II supernova diamonds. *Astrophys. J.*, 447, 894–905.
- Croat T. K., Bernatowicz T., Amari S., Messenger S., and Stadermann F. J. (2003) Structural, chemical and isotopic microanalytical investigations of graphite from supernovae. *Geochim. Cosmochim. Acta*, 67, 4705–4725.
- Croat T. K., Stadermann F. J., Zinner E., and Bernatowicz T. J. (2004) Coordinated isotopic and TEM studies of presolar graphites from Murchison (abstract). In *Lunar and Planetary Science XXXV*, Abstract #1353. Lunar and Planetary Institute, Houston (CD-ROM).
- Croat T. K., Stadermann F. J., and Bernatowicz T. J. (2005a) Internal grains within KFC graphites: Implications for their stellar source (abstract). In *Lunar and Planetary Science XXXVI*, Abstract #1507. Lunar and Planetary Institute, Houston (CD-ROM).
- Croat T. K., Stadermann F. J., and Bernatowicz T. J. (2005b) Presolar graphite from AGB stars: Microstructure and s-process enrichment. *Astrophys. J.*, in press.
- Dai Z. R., Bradley J. P., Joswiak D. J., Brownlee D. E., Hill H. G. M., and Genge M. J. (2002) Possible *in situ* formation of meteoritic nanodiamonds in the early solar system. *Nature*, 418, 157–159.
- Daulton T. L. (2005) Nanodiamonds in the cosmos. Microstructural and trapped element isotopic data. In Syntheses, Properties, and Applications of Ultrananocrystalline Diamond (D. M. Gruen et al., eds.), pp. 49–62. Springer-Verlag, Berlin.
- Daulton T. L., Eisenhour D. D., Bernatowicz T. J., Lewis R. S., and Buseck P. R. (1996) Genesis of presolar diamonds: Comparative high-resolution transmission electron microscopy study of meteoritic and terrestrial nano-diamonds. *Geochim. Cosmochim. Acta*, 60, 4853–4872.
- Daulton T. L., Bernatowicz T. J., Lewis R. S., Messenger S., Stadermann F. J., and Amari S. (2002) Polytype distribution in

circumstellar silicon carbide. Science, 296, 1852-1855.

- Daulton T. L., Bernatowicz T. J., Lewis R. S., Messenger S., Stadermann F. J., and Amari S. (2003) Polytype distribution in circumstellar silicon carbide: Microstructural characterization by transmission electron microscopy. *Geochim. Cosmochim. Acta*, 67, 4743–4767.
- ESA (1997) *The HIPPARCHOS Catalog.* ESA SP-1200, European Space Agency, The Netherlands.
- Forrest W. J., Gillett F. C., and Stein W. A. (1975) Circumstellar grains and the intrinsic polarization of starlight. *Astrophys. J.*, 195, 423–440.
- Fraundorf P. and Wackenhut M. (2002) The core structure of presolar graphite onions. *Astrophys. J. Lett.*, 578, L153–L156.
- Fraundorf P., Fraundorf G., Bernatowicz T., Lewis R., and Tang M. (1989) Stardust in the TEM. Ultramicroscopy, 27, 401–412.
- Frenklach M., Howard W., Huang D., Yuan J., Spear K. E., and Koba R. (1991) Induced nucleation of diamond powder. *Appl. Phys. Lett.*, 59, 546–548.
- Gallino R., Busso M., and Lugaro M. (1997) Neutron capture nucleosynthesis in AGB stars. In Astrophysical Implications of the Laboratory Study of Presolar Materials (T. J. Bernatowicz and E. Zinner, eds.), pp. 115–153. American Institute of Physics, New York.
- Greiner N. R., Phillips D. S., Johnson J. D., and Volk F. (1988) Diamonds in detonation soot. *Nature*, 333, 440–442.
- Habing H. J., Tignon J., and Tielens A. G. G. M. (1994) Calculations of the outflow velocity of envelopes of cool giants. *Astron. Astrophys.*, 286, 523–534.
- Hoppe P. and Ott U. (1997) Mainstream silicon carbide grains from meteorites. In Astrophysical Implications of the Laboratory Study of Presolar Materials (T. J. Bernatowicz and E. Zinner, eds.), pp. 27–58. American Institute of Physics, New York.
- Huss G. R. (1997) The survival of presolar grains in solar system bodies. In Astrophysical Implications of the Laboratory Study of Presolar Materials (T. J. Bernatowicz and E. Zinner, eds.), pp. 721–748. American Institute of Physics, New York.
- Huss G. R. and Lewis R. S. (1995) Presolar diamond, SiC, and graphite in primitive chondrites: Abundances as a function of meteorite class and petrologic type. *Geochim. Cosmochim. Acta*, 59, 115–160.
- Iben I. (1967) Stellar evolution. VI. Evolution from the main sequence to the Red-Giant branch for stars of mass 1 M_{\odot} , 1.25 M_{\odot} , and 1.5 M_{\odot} . *Astrophys. J.*, *147*, 624–649.
- Ivezic Z., Knapp G. R., and Elitzur M. (1998) Stellar outflows driven by radiation pressure. In *Proceedings of the Sixth Annual Conference of the CFD Society of Canada*, IV–13. Computational Fluid Dynamics Society of Canada, Ottawa.
- Jones A. P., Tielens A. G. G. M., Hollenbach D. J., and McKee C. F. (1997) The propagation and survival of interstellar grains. In Astrophysical Implications of the Laboratory Study of Presolar Materials (T. J. Bernatowicz and E. Zinner, eds.), pp. 595–613. American Institute of Physics, New York.
- Keller L. P. and McKay D. S. (1997) The nature and origin of rims on lunar soil grains. *Geochim. Cosmochim. Acta*, 61, 2331– 2341.
- Krauss L. M. and Chaboyer B. (2003) Age estimates of globular clusters in the Milky Way: Constraints on cosmology. *Science*, 299, 65–69.
- Lambert D. L., Gustafsson B., Eriksson K., and Hinkle K. H. (1986) The chemical compositions of carbon stars. I. Carbon, nitrogen, and oxygen in 30 cool carbon stars in the galactic disk. *Astrophys. J. Suppl. Ser.*, 62, 373–425.

Lampens P., Kovalevsky J., Froeschle M., and Ruymaekers G. (1997) On the mass-luminosity relation. In *Proceedings of the ESA Symposium "Hipparchos — Venice '97,"* pp. 421–424. ESA SP-402, European Space Agency, The Netherlands.

Lattanzio J. C. and Boothroyd A. I. (1997) Nucleosynthesis of elements in low to intermediate mass stars through the AGB phase. In Astrophysical Implications of the Laboratory Study of Presolar Materials (T. J. Bernatowicz and E. Zinner, eds.), pp. 85–114. American Institute of Physics, New York.

- Lewis R. S., Tang M., Wacker J. F., Anders E., and Steel E. (1987) Interstellar diamonds in meteorites. *Nature*, *326*, 160–162.
- Lewis R. S., Anders E., and Draine B. T. (1989) Properties, detectability and origin of interstellar diamonds in meteorites. *Nature*, 339, 117–121.

Lewis R. S., Huss G. R., and Lugmair G. (1991) Finally, Ba & Sr accompanying Xe-HL in diamonds from Allende (abstract). In *Lunar and Planetary Science XXII*, pp. 807–808. Lunar and Planetary Institute, Houston.

Lodders K. and Fegley B. Jr. (1995) The origin of circumstellar silicon carbide grains found in meteorites. *Meteoritics*, *30*, 661–678.

Lodders K. and Fegley B. Jr. (1997) Condensation chemistry of carbon stars. In Astrophysical Implications of the Laboratory Study of Presolar Materials (T. J. Bernatowicz and E. Zinner, eds.), pp. 391–423. American Institute of Physics, New York.

Maas R., Loss R. D, Rosman K. J. R., De Laeter J. R., Lewis R. S., Huss G. R., and Lugmair G. W. (2001) Isotope anomalies in tellurium and palladium from Allende nanodiamonds. *Meteoritics & Planet. Sci.*, 36, 849–858.

Martin C., Mignard F., Hartkopf W. I., and McAlister H. A. (1998) Mass determination of astrometric binaries with Hipparcos. *Astron. Astrophys. Suppl. Ser.*, *133*, 149–162.

McCray R. (1993) Supernova 1987A revisited. Annu. Rev. Astron. Astrophys., 31, 175–216.

McDonald J. E. (1963) Homogeneous nucleation of vapor condensation II: Kinetic aspects. Am. J. Phys., 31, 31–41.

Meikle W. P. S, Spyromilio J., Allen D. A., Varani G.-F., and Cummings R. J. (1993) Spectroscopy of supernova 1987A at 1–4 µm — II. Days 377 to 1114. *Mon. Not. R. Astron. Soc.*, 261, 535–572.

Mendybaev R. A., Beckett J. R., Grossman L., Stolper E., Cooper R. F., and Bradley J. P. (2002) Volatilization kinetics of silicon carbide in reducing gases: An experimental study with applications to the survival of presolar grains in the solar nebula. *Geochim. Cosmochim. Acta, 66*, 661–682.

Messenger S., Amari S., Gao X., Walker R. M., Clemett S. J., Chillier X. D. F., Zare R. N., and Lewis R. S. (1998) Indigenous polycyclic aromatic hydrocarbons in circumstellar graphite grains from primitive meteorites. *Astrophys. J.*, 502, 284–295.

Messenger S., Keller L. P., Stadermann F. J., Walker R. M., and Zinner E. (2003) Samples of stars beyond the solar system: Silicate grains in interplanetary dust. *Science*, 300, 105–108.

Meyer B. S. and Zinner E. (2006) Nucleosynthesis. In *Meteorites and the Early Solar System II* (D. S. Lauretta and H. Y. McSween Jr., eds.), this volume. Univ. of Arizona, Tucson.

Mostefaoui S. and Hoppe P. (2004) Discovery of abundant in situ silicate and spinel grains from red giant stars in a primitive meteorite. *Astrophys. J. Lett.*, *613*, L149–L152.

Nagashima K., Krot A. N., and Yurimoto H. (2004) Stardust silicates from primitive meteorites. *Nature*, 428, 921–924.

Netzer N. and Elitzur M. (1993) The dynamics of stellar outflows

dominated by interaction of dust and radiation. *Astrophys. J.*, *410*, 701–713.

125

- Nguyen A. N. and Zinner E. (2004) Discovery of ancient silicate stardust in a meteorite. *Science*, *303*, 1496–1499.
- Nittler L. R. (2003) Presolar stardust in meteorites: Recent advances and scientific frontiers. *Earth Planet. Sci. Lett.*, 209, 259–273.
- Nuth J. A. III and Allen J. E. Jr. (1992) Supernovae as sources of interstellar diamonds. Astrophys. Space Sci., 196, 117–123.

Ozima M. and Mochizuki K. (1993) Origin of nanodiamonds in primitive chondrites: (1) Theory. *Meteoritics*, 28, 416–417.

Richter S., Ott U., and Begemann F. (1997) Tellurium-H in interstellar diamonds (abstract). In *Lunar and Planetary Science XXVIII*, p. 1185. Lunar and Planetary Institute, Houston.

Roche P. F., Aitken D. K., and Smith C. H. (1993) The evolution of the 8–13 micron spectrum of supernova 1987A. *Mon. Not. R. Astron. Soc.*, 261, 522–534.

Russell S. S., Arden J. W., and Pillinger C. T. (1991) Evidence for multiple sources of diamond from primitive chondrites. *Science*, 254, 1188–1191.

Russell S. S., Arden J. W., and Pillinger C. T. (1996) A carbon and nitrogen isotope study of diamond from primitive chondrites. *Meteoritics & Planet. Sci.*, 31, 343–355.

Sackmann I. J., Boothroyd A. I., and Kramer K. E. (1993) Our Sun. III. Present and future. Astrophys. J., 418, 457–468.

Sharp C. M. and Wasserburg G. J. (1995) Molecular equilibria and condensation temperatures in carbon-rich gases. *Geochim. Cosmochim. Acta*, 59, 1633–1652.

Soker N. and Harpaz A. (1999) Stellar structure and mass loss on the upper asymptotic giant branch. *Mon. Not. R. Astron. Soc.*, *310*, 1158–1164.

Speck A. K., Barlow M. J., and Skinner C. J. (1997) The nature of the silicon carbide in carbon star outflows. *Mon. Not. R. Astron. Soc.*, 288, 431–456.

Speck A. K., Hofmeister A. M., and Barlow M. J. (1999) The SiC problem: Astronomical and meteoritic evidence. *Astrophys. J. Lett.*, 513, L87–L90.

Stroud R. M. and Bernatowicz T. J. (2005) Surface and internal structure of pristine presolar silicon carbide (abstract). In *Lunar and Planetary Science XXXVI*, Abstract #2010. Lunar and Planetary Institute, Houston (CD-ROM).

Stroud R. M., Nittler L. R., and Alexander C. M. O'D. (2004) Polymorphism in presolar Al₂O₃: Grains from asymptotic giant branch stars. *Science*, 305, 1455–1457.

Tielens A. G. G. M., Seab C. G., Hollenbach D. J., and McKee C. F. (1987) Shock processing of interstellar dust: Diamonds in the sky. *Astrophys. J. Lett.*, *319*, L109–L113.

Treffers R. and Cohen M. (1974) High-resolution spectra of cool stars in the 10- and 20-micron regions. *Astrophys. J.*, *188*, 545– 552.

Virag A., Zinner E., Lewis R. S., and Tang M. (1989) Isotopic compositions of H, C, and N in Cδ diamonds from the Allende and Murray carbonaceous chondrites (abstract). In *Lunar and Planetary Science XX*, pp. 1158–1159. Lunar and Planetary Institute, Houston.

Weigelt G., Balega Y., Blöcker T., Fleischer A. J., Osterbart R., and Winters J. M. (1998) 76 mas speckle-masking interferometry of IRC +10216 with the SAO 6 m telescope: Evidence for a clumpy shell structure. *Astron. Astrophys.*, 333, L51–L54.

Winters J. M., Le Bertre T., Jeong K. S., Helling Ch., and Sedlmayr E. (2000) A systematic investigation of the mass loss mechanism in dust forming long-period variable stars. *Astron.* Astrophys., 361, 641-659.

- Wooden D. H. (1997) Observational evidence for mixing and dust condensation in core-collapse supernovae. In Astrophysical Implications of the Laboratory Study of Presolar Materials (T. J. Bernatowicz and E. Zinner, eds.), pp. 317–376. American Institute of Physics, New York.
- Wooden D. H., Rank D. M., Bregman J. D., Witteborn F. C., Tielens A. G. G. M., Cohen M., Pinto P. A., and Axelrod T. S. (1993) Airborne spectrophotometry of SN 1987A from 1.7 to 12.6 microns — Time history of the dust continuum and line emission. *Astrophys. J. Suppl.*, 88, 477–507.
- Zinner E. (1998) Stellar nucleosynthesis and the isotopic composition of presolar grains from primitive meteorites. *Annu. Rev. Earth Planet. Sci.*, 26, 147–188.
- Zinner E. K. (2004) Presolar grains. In *Treatise on Geochemistry*, Vol. 1: Meteorites, Comets, and Planets (A. M. Davis, ed.), pp. 17–39. Elsevier, Oxford.